



### Disclaimer

This presentation and the accompanying slides (the "Presentation"), which have been prepared by Welspun Corp Limited (the "Company" or "WCL"), have been prepared solely for information purposes and do not constitute any offer, recommendation or invitation to purchase or subscribe for any securities, and shall not form the basis or be relied on in connection with any contract or binding commitment whatsoever. No offering of securities of the Company will be made except by means of a statutory offering document containing detailed information about the Company.

This Presentation has been prepared by the Company based on information and data which the Company considers reliable, but the Company makes no representation or warranty, express or implied, whatsoever, and no reliance shall be placed on, the truth, accuracy, completeness, fairness and reasonableness of the contents of this Presentation. This Presentation may not be all inclusive and may not contain all of the information that you may consider material. Any liability in respect of the contents of, or any omission from, this Presentation is expressly excluded.

This presentation contains certain forward looking statements concerning the Company's future business prospects and business profitability, which are subject to a number of risks and uncertainties and the actual results could materially differ from those in such forward looking statements. The risks and uncertainties relating to these statements include, but are not limited to, risks and uncertainties regarding fluctuations in earnings, our ability to manage growth, competition (both domestic and international), economic growth in India and abroad, ability to attract and retain highly skilled professionals, time and cost over runs on contracts, our ability to manage our international operations, government policies and actions regulations, interest and other fiscal costs generally prevailing in the economy. The company does not undertake to make any announcement in case any of these forward looking statements become materially incorrect in future or update any forward looking statements made from time to time by or on behalf of the Company.



### Q4 FY21 at a Glance



214 KMT

**247 KMT** 

162 KMT

**Global Production** 

**Global Sales** 

Orders Booked in Q4





10,700 / US \$145

**EBITDA** 

Op EBITDA / Ton

Profit After Tax



**Net Cash Position** 



**EPS** 



Active Bids Future Outlook

Note: Pipe Sales & Production volumes, Order Book and Future Bids include Saudi Arabia operations; All other figures pertain to IND-AS continuing operations



### FY21 at a Glance



879 KMT

Global Production



**EBITDA** 



18%

**ROCE** 



1003 KMT

Global Sales



Op EBITDA / Ton



EPS



825 KMT

Orders Booked



Profit After Tax



Free Cash Flow



# Financial Results for Q4FY21

Particulars (Rs Cr)	Q4FY21	Q3FY21	QoQ
Pipe Sales Volume (KMT)	247	285	-13.5%
Total Income from Operations	1,819	1,393	30.6%
Operating EBITDA	245	189	29.8%
EBITDA	321	252	27.1%
Depreciation	55	54	1.5%
Finance cost	11	13	-15.8%
Profit before tax and share of JV	254	185	37.7%
Tax	13	66	-80.1%
Non Controlling Interest	2	(7)	-126.8%
Share of profit/(loss) from associates & JVs	(18)	84	-122.0%
Net Profit	225	195	15.3%
EPS	8.6	7.5	15.1%

#### Note:

- Consolidated Financials pertaining to continuing operations (Pipes) only
- Prior period figures are restated wherever necessary; All numbers of this sheet are based on IND-AS disclosures except sales volume
- Sales volumes are based on total operations including Saudi and are for Pipes



# Financial Results for FY21

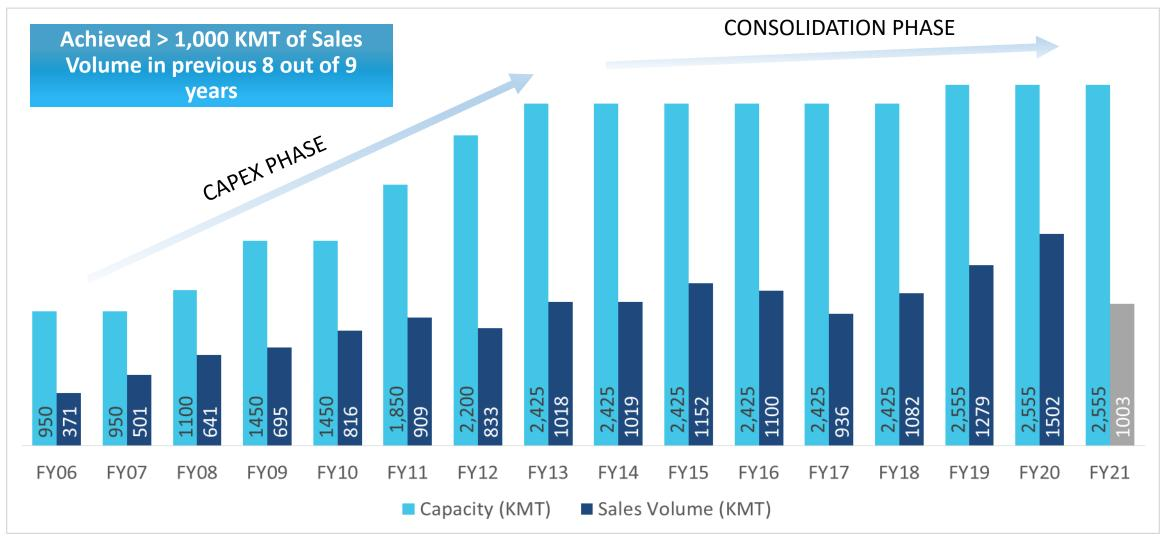
Particulars (Rs Cr)	FY21	FY20	YoY
Pipe Sales Volume (KMT)	1,003	1,502	-33.2%
Total Income from Operations	6,440	9,957	-35.3%
Operating EBITDA	803	1,284	-37.4%
ЕВІТОА	1,010	1,276	-20.8%
Depreciation	215	233	-8.0%
Finance cost	68	144	-53.0%
Profit before tax and share of JV	728	899	-19.0%
Tax	221	412	-46.4%
Non Controlling Interest	(12)	(19)	-36.5%
Share of profit/(loss) from associates & JVs	135	206	-34.5%
Net Profit	630	674	-6.5%
EPS	24.1	25.6	-5.6%

#### Note:

- Consolidated Financials pertaining to continuing operations (Pipes) only
- Prior period figures are restated wherever necessary; All numbers of this sheet are based on IND-AS disclosures except sales volume
- Sales volumes are based on total operations including Saudi and are for Pipes



# Operational Performance: Pipes (Capacity and Volumes)



Note: Pipe capacity and sales volumes are based on total operations including Saudi



## **Financial Performance**

2 <sup>nd</sup> Highest EBITDA in last 9 years despite being a Pandemic year									
Particulars	FY13	FY14	FY15	FY16	FY17	FY18	FY19	FY20	FY21
Sales Volume (KMT)	1,018	1,019	1,152	1,100	936	1,082	1,279	1,502	1,003
Revenue (INR cr)	9,083	7,705	8,451	7,380	6,035	7,587	8,954	9,957	6,440
EBITDA (INR cr)	919	844	951	891	737	815	708	1,276	1,010
EPS	6.1	2.8	2.6	5.8	1.0	6.0	2.6	25.6	24.1
Net Worth (INR cr)	2,750	2,957	2,799	2,799	2,809	2,854	2,798	3,215	3,793
Net Debt / (Cash) (INR cr)	2,314	2,568	1,910	1,355	1,106	422	286	32	(620)
Net debt/Equity	0.84x	0.87x	0.68x	0.48x	0.39x	0.15x	0.10x	0.01x	-0.16x
ROCE (pre-tax)	8.2%	7.4%	8.7%	8.0%	6.4%	8.8%	22.6%	32.1%	17.9%
ROE	3.7%	2.6%	2.4%	5.2%	0.9%	5.6%	11.7%	23.7%	18.0%

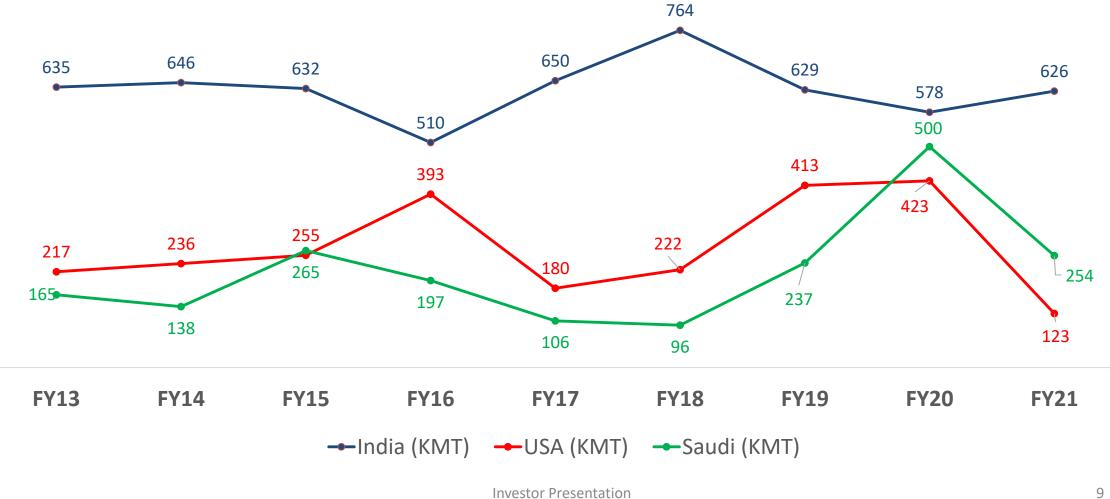
#### Note:

- Consolidated Financials
- Prior period figures are restated wherever necessary; All numbers of this sheet are based on IND-AS disclosures except sales volume
- Sales volumes are based on total operations including Saudi and are for Pipes
- From FY19 figures are pertaining to continuing operations (Pipes) only



## Sales Volume Mix

## **Consistent Performance in India**





# Our ESG Journey

### **Environmental & Social**

Detailed Benchmarking versus peers on ESG factors

Mapping universe of issues, objectives and risk and prioritizing them based on Materiality for WCL

Arrive at baseline scenario in line with WEF metrics and identification of improvement areas

Formulation of a strategic roadmap outlining key actions to be undertaken in short, medium and long term Public reporting and disclosures of ESG performance

Maturity Assessment

**>** 

Materiality Analysis



Baseline & Gap Analysis



Roadmap



Communication and Reporting

### **Corporate Governance**

### **Board Matters / Entity Level Controls**

- ESG Committee at the board level setup
- Several key actions taken in line with leading practices

### **Related Party Framework**

- As-Is analysis of existing policy and process flow
- Refine scope, applicability, responsibility and appropriate controls in RPT framework

### **Ethics Framework**

- Conducted Ethics culture survey
- Developed a road map for training and awareness programs
- As-Is analysis, benchmarking and gap assessment of existing policies
- Updated Policies Finalized: Whistle-blower Policy, Code of Conduct, Fraud Prevention Policy & Fraud Response Plan, Disciplinary Action Matrix and Anti-Bribery & Anti-Corruption Policy

Major transformation to further strengthen ESG across our organization



# **Sustainability Targets**

Aspects	FY 2020-21	Goal 2025	Goal 2030	Goal 2040
Carbon Neutrality - % Renewable Energy (RE)		10% RE	20% RE	Carbon neutral
Water Neutrality - Water Intensity	0.63 KL/MT	0.55 KL/MT	0.40 KL/MT	Water neutral
Waste to Landfill	1.53 MT	1.00 MT	0 MT	Zero waste to landfill
Impacting Lives in CSV	1,60,735	5,00,000	1,000,000	2,000,000
Sustainable Supply Chain - % suppliers assessed as per ESG compliant Code of Conduct		100% critical suppliers assessed	100% (all suppliers)	100% (all suppliers)



# Welspun Corp at a glance



**Top 3** 

**Among Line Pipe Manufacturers globally** 



**50+** 

Approvals from O&G majors; Qualifies for global bidding



**15+**MN MT

Pipes delivered since inception with multiple repeat orders

2.55 mn MT Pipes Capacity

6 manufacturing facilities in 3 countries

Used in Oil & Gas and Water industry



# Our Manufacturing Facilities







Capacity (in KMT)	India				US	Saudi Arabia	Total
Products / City	Anjar	Dahej	Mandya	Bhopal	Little Rock	Dammam	
LSAW	350	350	-	-	1	-	700
HSAW	250	50	150	305	350	375	1,480
ERW/ HFIW	200	-	-	-	175	-	375
SAW Pipes (KMT)	1,655				525	375	2,555
DI Pipes (KMT)	400	-	-	-	-	-	400



Port based facilities



All major accreditations



Best in class equipment & practices



### Our Business Moat

### **Global Leadership**

Among Top 3 Line Pipe Manufacturers globally



### **Customer Centricity**

Delivered 15+ mn MT Pipes with multiple repeat orders



#### **Global but Local**

Domestic presence in key demand areas: USA|KSA|India



#### **Accreditations**

Approvals: 50+ O&G majors; Qualifies for global bidding



### **Supplier Relationship**

Long term association with global Steel & other vendors



### **One-Stop Shop**

Steel sourcing to ROW / Laying Site
- Managing complete SCM



### **Expertise**

Executed critical & complex projects worldwide



#### **Innovation**

Patented technology leading to higher productivity



#### **ESG**

Independent Board | Focus on Diversity, CSR & Sustainability





# Approvals & accreditations from marquee customers is a significant entry barrier










# **Key Milestones**





### **Product Information**

### **HSAW Pipes**

(Helically welded)

18 – 140 inch diameter, 6 mm to 25 mm thickness

Onshore oil, gas & water transmission

### **LSAW Pipes**

(Longitudinally welded)

16 – 60 inch diameter, 6 mm to 43 mm thickness

Onshore / Offshore oil & gas transmission

### **ERW Pipes**

(Electric Resistance Welded) 1.5 – 20 inch diameter, 4 mm to 14 mm thickness

Onshore O&G transmission and Downstream O&G distribution

# **DI Pipes**

(Ductile Iron)

80– 1200 mm diameter, K7 and K9 class

**Potable Water distribution** 

### **Coating Systems**

3LPE, FBE, 3LPP, Concrete Weight Coating, Internal Epoxy, Coal Tar Enamel, Inside Cement Mortar Lining

### **Value Added services**

Double Jointing, Pipe bending, ID Machining, Dump Site & Inventory management



# Unique Manufacturing Advantage: India

#### **INDIA: 20+ YEARS OF EXPERTISE**

- All-round capability: Pipes, bends, internal and external coating, Concrete Weight Coating
- Location advantage: Ideal to cater to export and domestic businesses
- Proximity to the key demand centres in West, South and Central India
- Heaviest LSAW Mill in India
- Approvals from all major domestic and Global O&G companies
- Healthy relationships with international and domestic steel suppliers
- Entry Barriers (India):
  - MoPNG requirement: Domestic value addition should be at least 35% of the cost





# Unique Manufacturing Advantage: US & Saudi

#### **US: DOMINANT PLAYER IN LINE PIPES**

- Largest and most modern spiral (HSAW) mill
- Patented manufacturing technologies
- Strategic location, west of the Mississippi river
  - Close proximity: Oil basins & LNG terminals
- Robust logistics infrastructure:
  - Easy access to Arkansas river and New Orleans port
  - In-house rail connectivity
- Healthy relationship with key steel & logistic suppliers
- Favorable trade policies "Melt in USA"; Anti-dumping duty, CVD & Section 232 tariffs

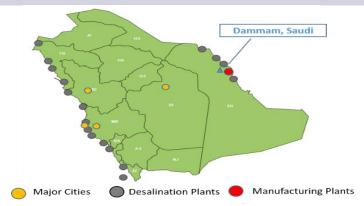
### **Proximity to Shale Basins**



#### SAUDI: ONE OF THE LARGEST PIPE PLANTS

- Location Advantage:
  - Proximity to Dammam Port
  - Closer to major business destinations
- Approved and accredited by both Saudi Aramco and Saline Water Conversion Corporation (SWCC)
- Experience of executing multiple complex projects in O&G and water
- Healthy relationship with key steel suppliers
- IKTVA Program favors domestic pipe industry

### **Location Advantage**





## **Board of Directors & Management Profile**

#### **Board of Directors**

#### B.K.Goenka - Non-Executive Chairman & Promoter Director

- Amongst India's most dynamic businessmen
- Past President ASSOCHAM (2019)
- Recipient of Asian Business Leadership (ABLF) Award, 2019

#### Rajesh Mandawewala, Promoter Director

- Qualified Chartered Accountant; Played an instrumental role in establishing Welspun's Textile & Pipe business
- Leading new strategic initiatives of the Group
- Authorization of investment decisions for Welspun

#### Dipali Goenka - Non Executive Non Independent Director

- · Graduate in Psychology & completed Management Program from Harvard
- Has been instrumental in transforming Welspun India into a global leader in home textiles

#### Amita Misra - Non Executive Independent Director

- Ex-IAS with 38+ years of experience in various government & international organizations.
- Area of specialization: Audit, Financial Management, Procurement, Industrial and Development Projects involving International Cooperation & Governance

#### Desh Raj Dogra - Non Executive Independent Director

- Retired Managing Director & CEO of Credit Analysis and Research Limited.
- MBA, CAIIB with over 38 years of experience in banking and credit rating.

#### K. H. Viswanathan - Non Executive Independent Director

- Qualified cost and works accountant with over 34 years of experience
- Expert in Audit, Tax & Legal, Structuring, Business Strategy, M&A

#### Revathy Ashok - Non Executive Independent Director

- Gold medalist from IIM, Bangalore and Member of Indian Angel Network.
- Independent consulting practice, working with mid and early stage companies, helping them scale
- Former MD of Tishman Speyer Private Equity and Global CFO of Syntel Inc

#### **Management Team**

#### Vipul Mathur - Managing Director & CEO, Member of Board

- Well-known figure in the global pipe industry; Associated with Welspun since 2001
- Led the company to historic high order book & profitability
- Recipient of Hall of Fame Steel CEO of the year (2018) by SUFI

#### Percy Birdy - Chief Financial Officer

- Member of ICAI and ICWAI with 25+ years of experience in the areas of Corporate Finance & Accounting, Costing, Budgeting, Direct & Indirect Tax, Banking, etc.
- Has previously worked with Allanasons Group, Glenmark, Essel Propack

#### Godfrey John - Business Head - INDIA /APAC/MENA & EUROPE

- 25+ years of experience in the industry.
- Expertise in pipes across applications such as Oil & Gas, Water, Ports and Terminals as well as structural pipes

#### Todd Phillips - Vice President Sales - AMERICAS

- Rich and varied experience of nearly 30 years
- Has previously worked with Borusan USA, Gulf Interstate Engineering, Pe Ben USA, MTS USA, United Spiral Pipe and other companies of repute

#### T.S. Kathayat - President & Chief - Corporate Quality & Technical Services

- 23+ years of Work Experience in the manufacturing Industry
- Conferred with "Quality leadership Award" and "Corporate Excellence Leader of the Year "by World Quality Congress

# **Thank You**

# **Welspun Corp Limited**

CIN: L27100GJ1995PLC025609

www.welspuncorp.com

For further information, please contact:

Mr. Gaurav Ajjan gaurav\_ajjan @welspun.com